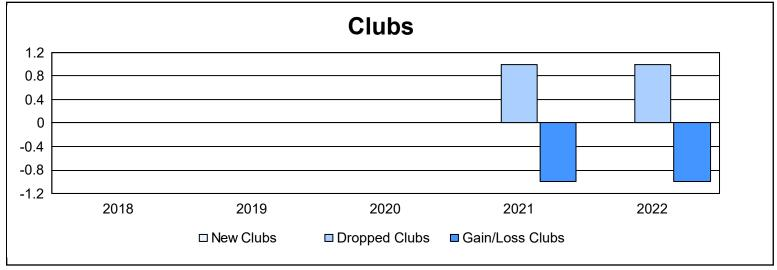
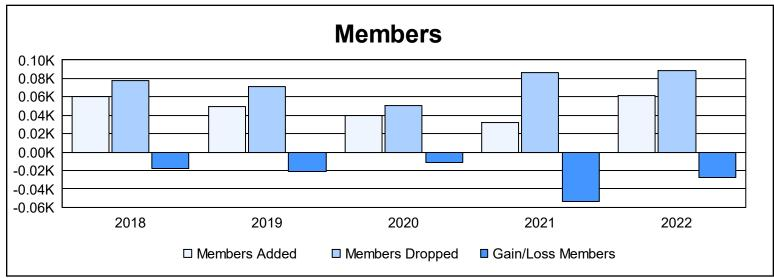
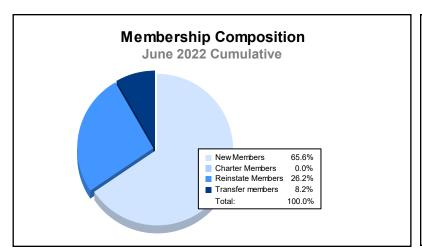
District 14 H

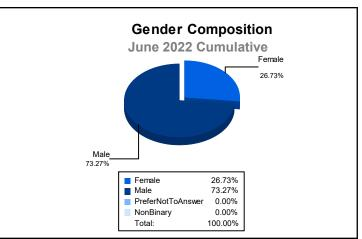
As of June 2022 Cumulative

Year	New Clubs	Dropped Clubs	Gain/ Loss Clubs	New Members	Charter Members	Reinstate Members	Transfer Members	Total Member Added	Total Members Dropped	Gain/ Loss Members
2017-2018	0	0	0	51	0	5	4	60	78	-18
2018-2019	0	0	0	47	0	1	2	50	71	-21
2019-2020	0	0	0	37	0	1	2	40	51	-11
2020-2021	0	1	-1	32	0	0	0	32	86	-54
2021-2022	0	1	-1	40	0	16	5	61	89	-28
Average	0	0	0	41	0	5	3	49	75	-26









MBR0065 Page 2 of 2 10/11/2022 7:46:15AM